

access Corporation

Outline

- Macroeconomic and regulatory update
- Strategic update
- Financial and operating results
- Access Banking Group- Capital & Liquidity Management
- Forward Looking Guidance



Caution regarding forward-looking statements

The information presented herein is based on sources which Access Holdings Plc. "the Holding Company" regards as dependable. This presentation may contain forward looking statements. These statements concern or may affect future matters, such as the Holding Company's economic results, business plans and strategies, and are based upon the current expectations of the directors. They are subject to a number of risks and uncertainties that might cause actual results and events to differ materially from the expectations expressed in or implied by such forward looking statements. Factors that could cause or contribute to differences in current expectations include, but are not limited to, regulatory developments, competitive conditions, technological developments and general economic conditions. The Holding Company assumes no responsibility to update any of the forward-looking statements contained in this presentation.

The information should not be interpreted as advice to customers on the purchase or sale of specific financial instruments. Access Holdings Plc. bears no responsibility in any instance for loss which may result from reliance on the information.

Access Holdings Plc. holds copyright to the information, unless expressly indicated otherwise or this is self-evident from its nature. Written permission from Access Holdings Plc. is required to republish the information on Access Holdings Plc. or to distribute or copy such information. This shall apply regardless of the purpose for which it is to be republished, copied or distributed. Access Holdings Plc.'s customers may, however, retain the information for their private use.

Transactions with financial instruments by their very nature involve high risk. Historical price changes are not necessarily an indication of future price trends. Investors are encouraged to acquire general information from Access Holdings Plc. or other expert advisors concerning securities trading, investment issues, taxation etc. in connection with securities transactions.

The information contained in this presentation is subject to, and must be read in conjunction with, all other publicly available information, including, where relevant any fuller disclosure document published by the Holding Company. Any person at any time acquiring the securities must do so only on the basis of such person's own judgment as to the merits of the suitability of the securities for its purposes and only on such information as is contained in public information having taken all such professional or other advice as it considers necessary or appropriate in the circumstances and not in reliance on the information contained herein. The information is not tailored for any particular investor and does not constitute individual investment advice.





Our Mission

To build and sustain one global platform, open for anyone to join where people can be connected to exceptional opportunities.

Our Vision

To create a globally connected community and ecosystem; Inspired by Africa, for the World.

Our Values

❖ Excellence

"Putting in exceptional effort for exceptional results"

Curiosity

"Never stop questioning"

Empathy

"Standing in someone else's shoes and seeing through their eyes"



Macroeconomic & Regulatory update



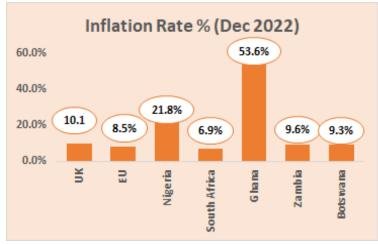
2022 Global Operating Environment

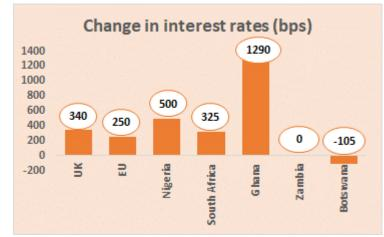
Global Outlook

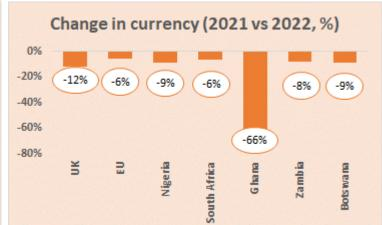
- Global economy on a tight rope ongoing global banking crisis (Silicon Valley Bank, Signature Bank, Credit Suisse with a possible trickledown effect on emerging economies including Nigeria.
- Ongoing impact of Ukraine/Russian war
- Knock on effect of supply chain constraints from China lockdowns
- Crude oil prices rose above US\$100 for the first time since 2014
- Most central banks hiked interest rates to combat inflationary pressures (particularly energy & food)
- Monetary policies' tightening
- The USD strengthened against the World's major currencies and the yields on emerging market bonds spiked.
- Increased risk of recession across key markets

Many economies in Sub-Saharan Africa experienced significant headwinds











Highlights of the Nigerian Domestic Economy in 2022

Like other EMDEs*, Nigeria was not immune from the impact of the Russia-Ukraine crisis as inflation especially food and energy prices rose. CBN raised interest rates multiple times to slow down accelerating inflation

- New government in Nigeria will be faced with four key imperatives subsidy removal, debt restructuring, FX rate adjustment and monetary policy adjustments
- Real GDP growth rate remained positive although expanding at a slower pace
- Crude oil price stabilized above \$80 per barrel
- Marginal drop in foreign reserves but able to finance more than 7 months of import
- Average 90-day T-Bill rate decreased to 3.94% in Q4, down from the Q3 rate of 7.29% driven by an increased demand for short-term instruments in the fixed income market.

High inflation due to higher food and energy prices but prices are moderating helped by increase in benchmark interest rate

Monetary policy tightening to dial back inflationary pressures and reduce negative real interest rates

The official exchange rate recorded modest depreciation of about 8.5% in 2022 due to FX illiquidity

Oil production dropped to 0.94mbpd in September 2022 but ended the year on an upswing, hitting 1.23 mbpd* aided by measures introduced to tackle oil theft

Moody's & Fitch Ratings downgraded the sovereign on concerns around the macro indices with contagion effect on 9 Nigerian Banks, including Access Bank.

2022 highlights of the regulatory landscape (Nigeria)

Banking

- Redesign of the E-Naira by the CBN to control the money supply and aid security agencies in tackling illicit financial flows. The new Naira notes became available to the public from Thursday, December 15, 2022. Under the policy, the CBN expects to mop up about N2.7 trillion held outside the banking system, out of the N3. 2 trillion in circulation
- The Monetary Policy Committee of the Central Bank of Nigeria voted to increase the benchmark interest rate (MPR) from 14% to a 20-year high of 16.5%, following the rise of inflation.







Pensions

- Due to the opening of the transfer window, the competition in the industry has grown significantly as the number of RSA transfers hit a record high in Q2 2022.
- The industry also witnessed some M&A activities in 2022 in it's bid to meet the required minimum Regulatory Capital of N5 billion, which was increased from N1 billion by PENCOM, leading to a reduction in the total number of PFAs from 22 to 20. M&A is expected to continue in the Year 2023 as major players look to acquire increased assets under management.



2022 highlights of the regulatory landscape (African Subsidiaries)

Ghana:

- Government of Ghana officially announced in December 2022 of plans to restructure its debt, on local bondholders (of which Ghanian local banks account for 33% of total government debt, the largest group as at December 2022) have been asked to swap GHS137.3 billion worth of domestic debt for new bonds.
- Parliament passed the e-levy bill in March 2022 at a rate of 1.5%. The levy was expected to raise about GHS6.9 bn. The levy applies to instant payments, mobile money payments, bank transfers and merchant payments.

Botswana:

 The Bank of Botswana is replacing the old Banking Act with a new one. This is still at initial stages (bill stage).
 Banking industry is doing its assessment.







Botswana:

The Financial Intelligence Agency(FIA) has advised that
 Botswana will undergo a mutual evaluation by the Financial
 Action Task Force in 2024. A committee has been set up
 that includes financial institution and regulators to work on
 the gaps before the actual evaluation takes place

Kenya:

- Central Bank of Kenya (CBK) announced the reintroduction of charges for transactions between mobile wallets and bank accounts which was waived in March 2020. This will lead to increased revenues on mobile transactions for Banks.
- Increased CBK surveillance on Digital lenders leading to deregistration of 12 out of 25 small Digital lenders and registration of 5 new Digital lenders. Being a competitive environment, Banks are to ensure adherence to digital lending regulations as prescribed in the Data protection act

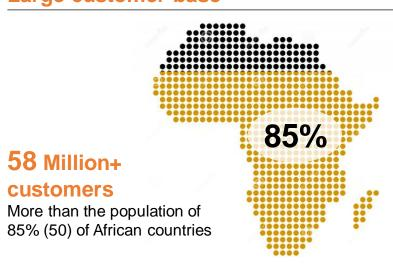


Strategic update



Access Corporation's Global network and scale

Large customer base



Superior service through four SBUs, across 17 countries including, the UAE, UK, and 3 rep offices in China, India and Lebanon









Corporate

Commercial

Business

Retail

Holdco verticals

Payments

Pensions

Insurance

Consumer lending

Growing users on our digital channels

圌



12.5mn + USSD

ooo users



633 Branches



46k+ Agents

53,164+ POS



47%

Listings

Consistent financial performance

₩1,388trn Gross Earnings (FY '22)	₩167.7bn Profit before tax (FY '22)		
13.3%	19.6%	14.7%	
ROAE	CAR	Tier 1 ratio	



53%

Awards & recognitions

2022 International Investors Award - Best Environmental and Social Performance Award

2022 Finance Derivative Award - Best Sustainable Bank Africa

2022 Euromoney Awards - Best Bank in Nigeria

2022 Global Sustainable Finance Awards - Outstanding Leadership in ESG-Related Loans, Africa

2022 Global Sustainable Finance Awards - Financial Leadership in Sustaining Communities, Africa

2022 Global Brands Magazine Awards – Best Digital Banking Brand



A conscious & deliberate ESG strategy continues to be at the heart of our business

Environment

▶\$50mn

Reg S Step-Up Green Notes due 2027 in the international capital market via a private placement

- Responsible waste recycling in 75 office locations, recycling a
- total of 2,225.987kg of waste recycled of cans, paper, plastics, and glass
- **167** offsite locations/ branches with ATMs powered by solar

- Environmental Audit of all Branches across Nigeria
- ▶ Developed GHG emission reduction strategy for carbon abatement and offset

Social

- Championed the Coalition Against COVID-19 (CACOVID)
- **≥ 20.500+ children** beneficiaries **≥** of a Science Technology, Engineering, Art and Mathematics campaign
- Minimum of 1% of PBT dedicated to Sustainability
- Reached 6.232.809 lives through community interventions

- Impacted over 1.288 communities and 257 Non-Governmental **Organizations**
- **Employees** volunteered **381,733** hours in community projects across Nigeria

Governance

- Launched the implementation Report on the Global **Principles** for Responsible Banking
- Pioneered sustainability reporting in the Nigerian Financial Sector
- First Commercial Bank in Africa certified by **Sustainability Standards and Certification** Initiative (SSCI)
- ▶ Human Resource & Sustainability Standalone **Board Committee**
- Developed an **ESG** Framework
- ► World Finance Award -Best ESG Strategy (11th time winner)
- Board member, UNGC

Certifications and Memberships











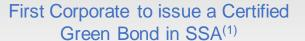
















Access has registered successes across its ambition and vision over the past five years (2018 - 2022)

Strategic enablers

Access Bank has worked towards its vision



World's most respected African Bank



#1 in Nigeria
Top 10 in Africa



Strong Franchise outside of Africa



By focusing on 6 key strategic priorities

- ✓ 01 Retail banking growth and wholesale bank consolidation
- ✓ **02** Focus on being digitally led
- √ 03 Being customer centric and focused
- ✓ **04** Analytics-driven insights and robust risk management
- ✓ **05** Global collaboration
- ✓ 06 Building a universal payments gateway

1. Robust risk management

2. Organizing for growth

3. Flawless execution



Success Highlights

Retail banking growth & wholesale bank consolidation: Retail grew to ~58M customers surpassing the original aspiration of 35M by the end of 2022

Global collaboration: Access has attained the credit ratings at the sovereign ceiling and established a network of 13 subsidiaries

Building a universal payments gateway: Access has launched an African payments platform with c.75% growth in revenues between 2020 and 2022

Robust risk management: Access Corporation has a strong CAR ratio of 19.6%

We have reorganized to capture new opportunities by transitioning to a HoldCo structure

The HoldCo consist of 5 subsidiaries;

Retail, commercial, corporate banking

Consumer lending & agency banking

Payment & switching services

Insurance brokerage

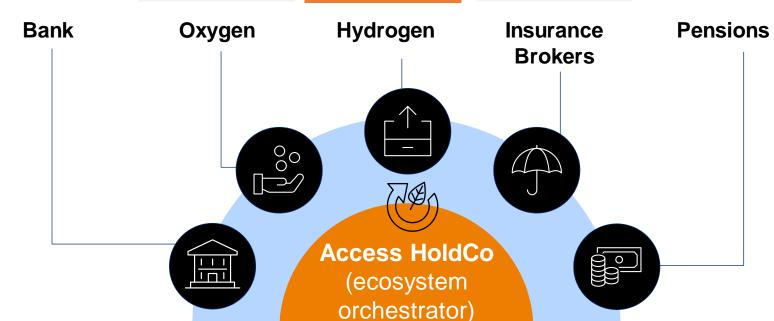
Asset management and pension fund administration

Go Live: Q3 2023

Go Live: Q4 2022

Go Live: Q3 2023

Go Live: Q4 2022





5 Strategic objectives

- 1 Value accretion
- 2 Agility and scale leverage
- 3 Best-in-class talent
- 4 Targeted consolidation
- 5 Enhanced risk rating beyond the sovereign

Creation of Financial Technology play:

- ✓ Creating new market opportunities & changing consumer lifestyle and taste
- ✓ Guarantee customer service & data analytics
- ✓ Creation of new income pools
- Optimise valuation

Access Corporation's footprint will grow significantly in the next **United Kingdom** strategic period ₩ S&P: AA/A-1+ Moody's: Aa3 Fitch: AA Nigeria Morocco Existing markets Countries of Interest China Lebanon France S&P: AA Moody's: Aa2 Fitch: AA Hong Kong 💶 Niger 📕 Gambia 🗪 Nigeria Ethiopia We will capitalize on our strong M&A capability and Kenya ability to build organically to create value with roon Nigeria S&P: B **Ghana** Moody's: B2 each expansion through disciplined geographic S&P: B-Fitch: B+ S&P: B-Moody's: Caa1 growth. Kenya Moody's: Fitch: B-B3 Rwanda Congo Fitch: B-The inorganic M&A opportunities would accelerate S&P: B+ Cameroon Moody's: B2 S&P: Bscale within markets in a value accretive manner, Fitch: B+ **Tanzania** Moody's: B2 prioritizing countries with better sovereign rating Fitch: B Zambia and complementary business landscape. Congo S&P:SD Angola **United States** S&P: CCC+ Moody's: Ca This expansion strategy will aid in building a less Mozam Moody's: Caa1 Fitch: RD S&P: AA+ Zambia bique risky environment, boost our capital conservation Moody's: Aaa Fitch: AAA strategy and develop a more resilient People & **Culture strategy across the Group.** Mamibia Namibia Mozambique S&P: CCC+ Botswana Moody's: Caa2 Mauritius Fitch: CCC Botswana South Africa South Africa S&P: BBB+ S&P: BB Moody's: A3 Moody's: Ba2 Nigeria was downgraded by Moodys and S&P in 2023

Corporation 15


Fitch: BB-

Financial and operating results



FY'2022 – Resilient financial performance, 1st financial institution in Nigeria to

cross gross revenues of N1trn



₩302.1b

Market Cap

58m+

Customers

6,824

Employees

17

Markets

Gross Earnings

★1.388trn

+42.8% y/y

Total Assets

₩15.0trn

+27.9% y/y

Shareholders' Funds

№1.2trn

+17.3% y/y

Cost to Income Ratio

57.9% +0.9% y/y

Deposit Growth

₩9.25trn +33% *y/y*

Profit Before Tax

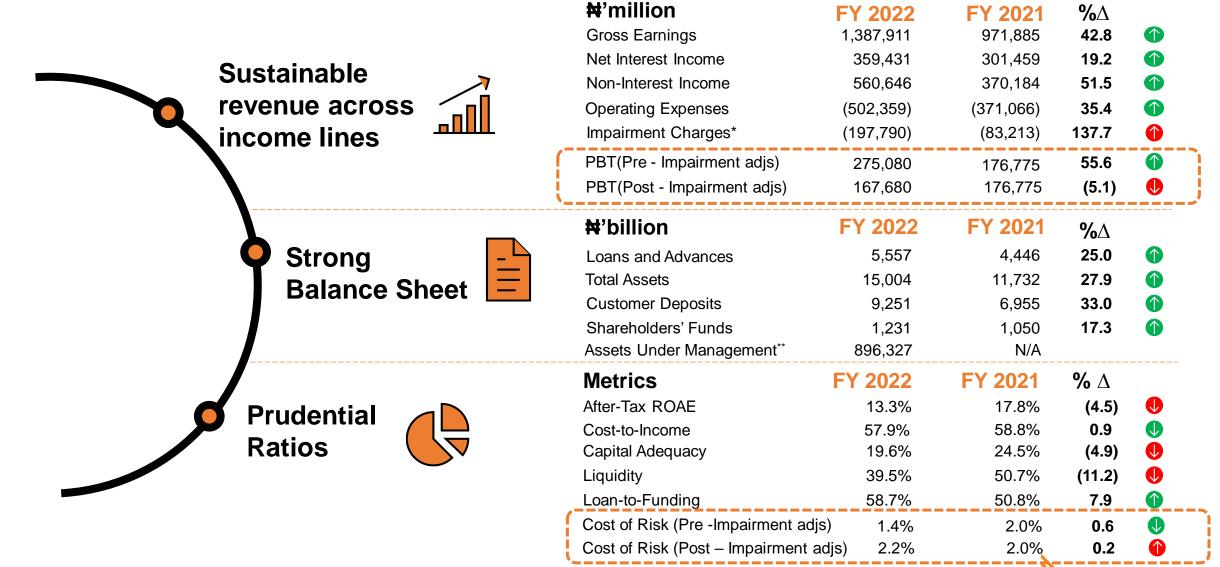
★275.1bn+55.6% y/y

(Pre-Impairment adjs)

₩167.7bn (5.1%) y/y (Post-Impairment adjs)



Access Corporation delivered record earnings, with a stronger balance sheet solid and improved efficiency

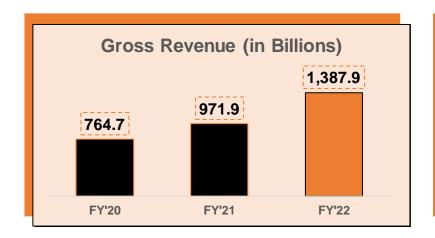


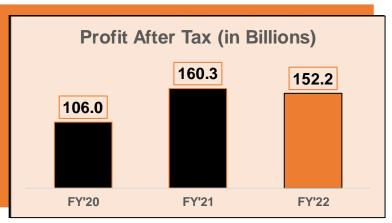
^{*} Impairment on Ghana Domestic & Eurobonds accounts for N103.1bn of charges, Nigerian sovereign downgrade accounts for N4.3bn

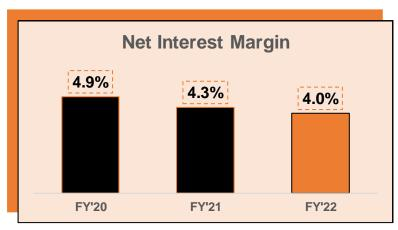


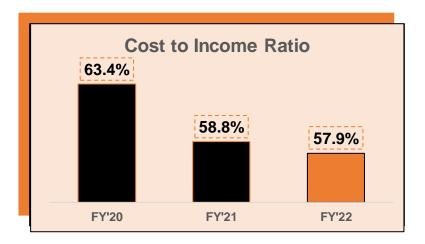
^{**} Access Pensions commenced operations in 2022, 2021 figures are Banking Group figures.

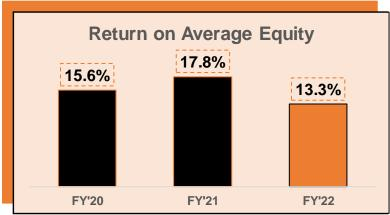
Key Income Statement Metrics – drivers of shareholder value creation

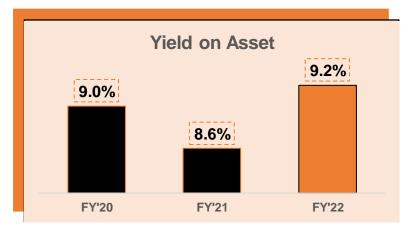






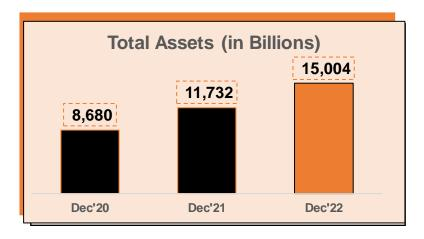


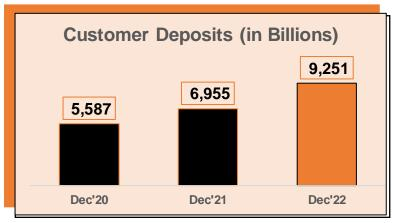


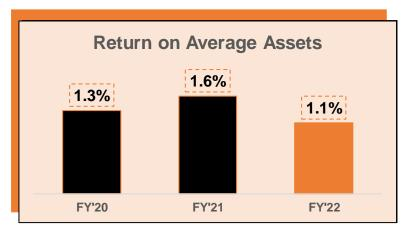


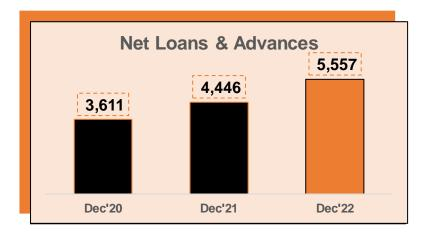


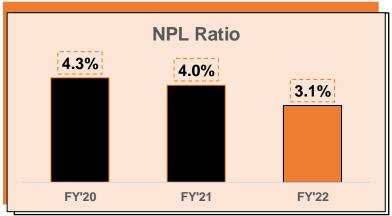
Key Balance Sheet Metrics – challenging but strong growth across key lines

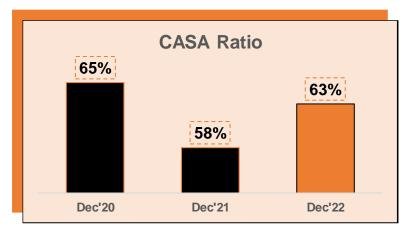






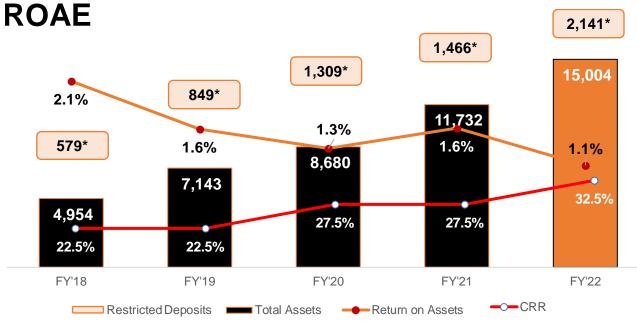




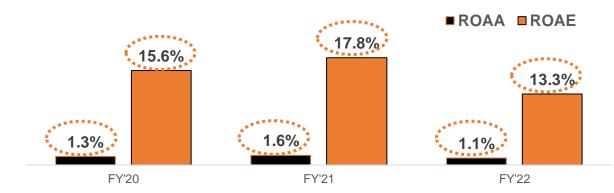




Total Assets – increased margin pressure from higher CRR, downward impact on



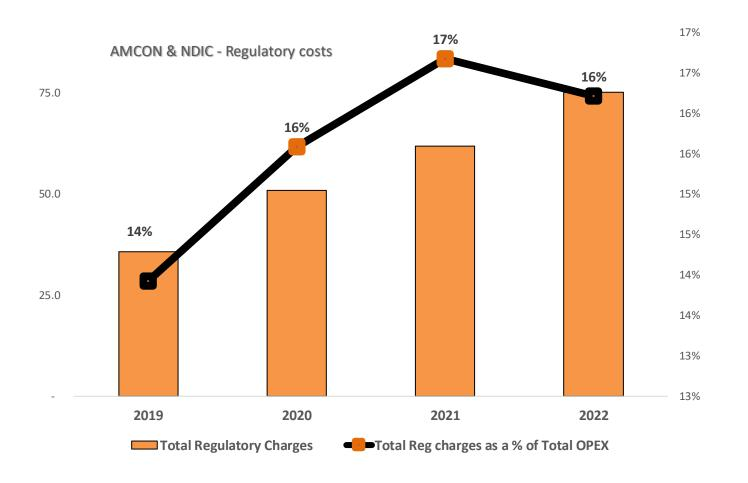
Returns on Assets and Equity



^{* -} Refers to Restricted Deposits with Central Bank of Nigeria - non interest bearing assets

- Access Bank restricted deposits with the CBN has grown at a rate of 39% over the past 5 years. This is non-interest generating assets of ₦2.1trn, representing 14% of total assets.
- This significant growth in non-interest bearing assets, in addition
 to the interest expenses generated from having the largest Retail
 deposit in the Nigerian market, continues to increase the
 pressure on Net Interest Margin, despite the healthy growth in
 overall Net Interest Income.
- Official Cash Reserve Ratio has steadily grown over the past 5 years, rising to 32.5% in Q4 2022 (FY'18:22.5%) This represents #675bn y/y increment in restricted deposits in FY' 2022.
- Return on Average Asset & Return on Average Equity stood at
 1.1% and 13.3% respectively.

Regulatory costs – material growth over the years with significant profitability impact

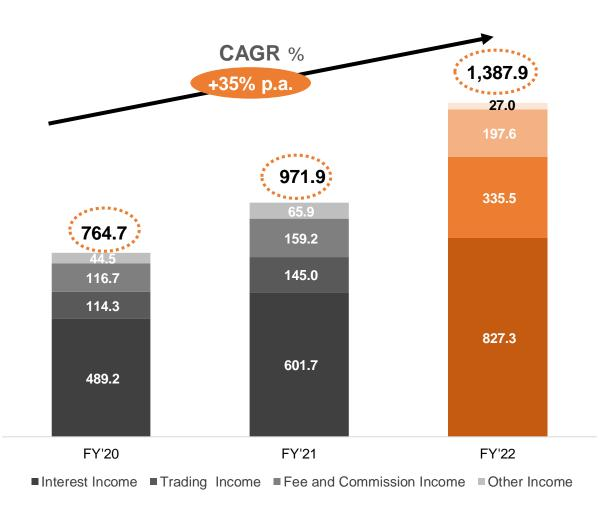


- Access Banking Group has consistently paid the highest regulatory fees out of all the five Tier 1
 Banks since 2020.Regulatory fees CAGR
 growth of c.18% between 2019 – 2022
- The regulatory costs includes the AMCON charges and the Deposit Insurance Premium
- Significant uplift in PBT is expected, once the AMCON and other regulatory fees are scaled back.



Diversified growing franchise that has proven resilient during turbulent times

Gross Revenue (₦'bn)



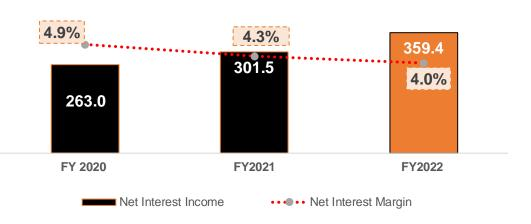
^{*}Interest Income figures calculated as an addition of Interest income on financial assets not at FVTPL/not held for trading and Interest income on financial assets at FVTPL/held for trading

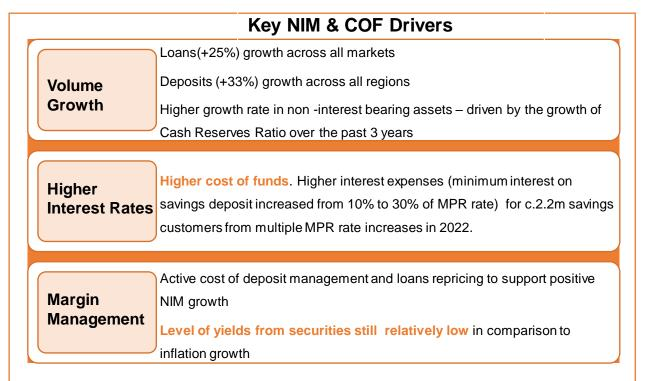
- Gross earnings grew c. 43% y/y to c. ¥1.39trn in the period (FY'21: ₩971.9bn), comprising c. 60% of interest income and 40% in non-interest income.
- CAGR increase of +35% over the past 3 years, which denotes sustained growth and value accretion in the business
- Interest income drivers (+37% y/y, FY'22: ¥827.3bn):
- A 21% y/y increase in interest on Loans and Advances to ¥481.2bn (FY'21:
 ★399.2bn) despite the high inflationary environment, Increase in interest income was driven by a corresponding y/y growth of 25% in the loan portfolio.
- A 64% y/y increase in Interest Income from Investment Securities to ₩333.8bn
 (FY'21: ₩203.7)
- Non-Interest Income drivers (+53% y/y, FY'22: ₩566bn):
- A 131% y/y growth in trading income to ₦335.5bn from ₦145bn in FY'21,
 largely driven by growth in FCY & LCY deposits, for which allocation was done into safe fixed income investments for both private & public sector counterparties.
- A 24% y/y increase in Fee & Commission income to ¥197.6bn, largely driven by increased income from credit related fees and commissions up 107% y/y.

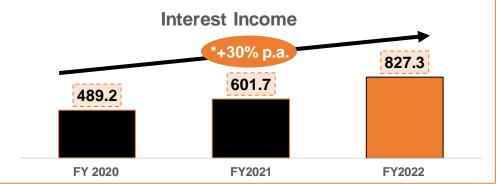
Corporation

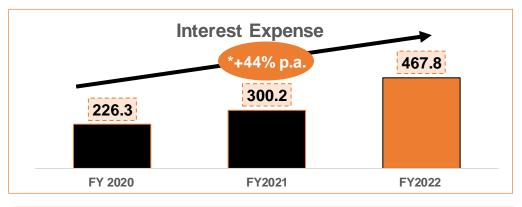
Improved Net Interest Income from stronger loan growth, higher securities yield,

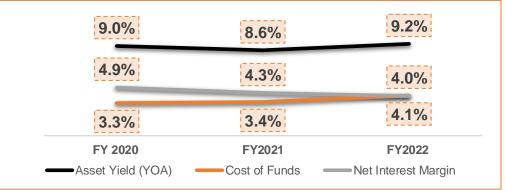
dampened by high Cash Reserve Ratio







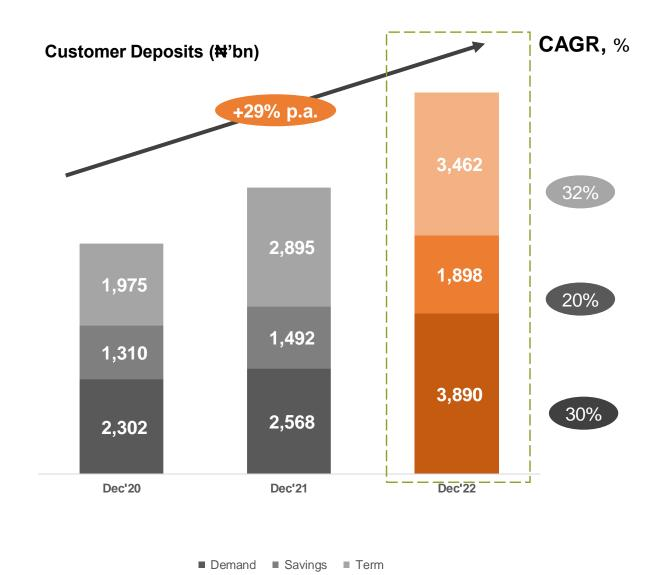




*CAGR %



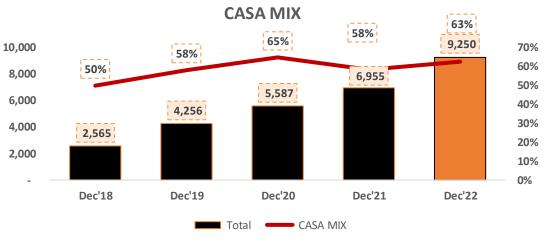
Continued focus on better balance sheet mix



Customer deposits increased by 33% y/y to \$\\$9.25trn in the period (Dec'21: \$\\$6.95trn), from the positive impact of our channel optimization strategy on customer acquisition and deposit mobilization.

Term deposits grew to \$\\$3.46\trn from \$\\$2.89\trn with (20% y/y growth), as we locked in rates to mitigate the prevailing interest rate environment

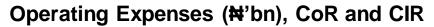
CASA⁽¹⁾ account deposits stood at \$5.78trn (Dec'21: \$4.1trn), accounting for 63% of customer deposits. This is due improved customer acquisition, leveraging technology and innovation and expanded agency network to increase financial inclusion

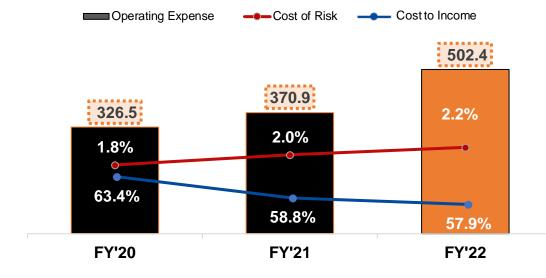


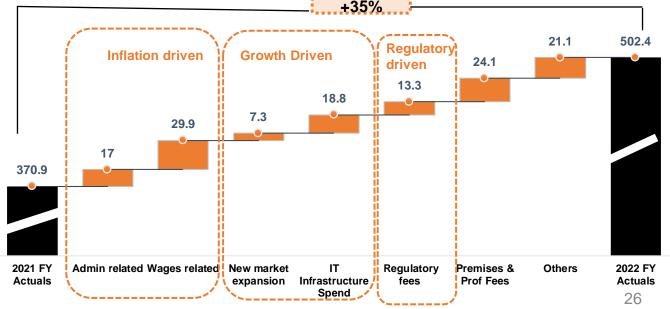


Current accounts and savings accounts

Operating expenses growth aligned with inflation & targeted growth activities







- Overall Cost to Income ratio improved by c. 92bps y/y to 57.9% (FY'21: 58.8%) as revenues grew, we doubled down on cost containment strategies, and continued with investment in Infrastructure & Technology to support scale and next phase of growth.
- Impact of the continuous investment from the last strategic cycle, beginning to show in strong growth across all revenue lines
- Growth in operating expense by 35% y/y to ¥502.4bn (FY'21; ¥370.9bn) - driven by the double - digit inflationary environment pushing up wages, growth in regulatory fees, impact of FX devaluation, Full year impact of three new banking subsidiaries recognized in 2022.
- IT Expenses upgrade and revamp of existing IT infrastructure, investment in core banking model (Flexcube) and upgrades to the data warehouse infrastructure.
- Movement in "Others" includes Cash processing fees, security related fees, Depreciation charges.
- Cost of Risk increased by 20bp y/y to 2.2% (FY'21: 2.0%), on the back of Ghana sovereign debt impairments. Cost of risk excluding impairments dropped from 2.0% in 2021 to 1.4% in 2022.

Corporation

New Market Expansion relates to full year impact of new subsidiaries, South Africa, Mozambique, Guinea and Cameroon

Performance by Business Segments – broad base of profit generation

		Banking 2022		Non - Banking 2022			Total	
	Nigeria	Rest of Africa	Int'l UK	Banking Total	Payments	Pensions	Holding Company	
Gross Earnings	1,125.0	202.8	70.0	1,389.9	0.0	2.8	2.2	1,
Net Interest Income	224.8	91.5	34.4	358.9	0.0	0.6	0.2	
Non-Interest Income	496.0	52.8	0.0	563.3	0.0	0.7	2.0	
perating Expenses	(394.5)	(84.3)	(15.8)	(494.6)	(1.0)	(1.7)	(5.0)	(5
Credit Impairment Charges	(118.7)	(70.4)	(0.0)	(204.9)	0.0	0.0	0.0	(1
PBT (Pre Impairment adjs)	208.6	55.5	25.1	277.8	(1.0)	1.1	(2.8)	
PBT (Post Impairment adjs)	162.7	(6.0)	25.1	170.4	(1.0)	1.1	(2.8)	

Notes

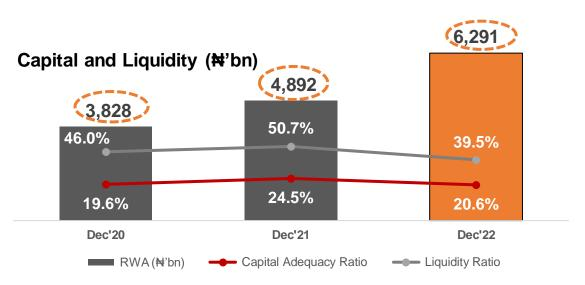
- Sizeable portion of Holding Company costs relates to professional fees incurred for the M&A transactions during the acquisition of the Pensions business, personnel costs and others
- Impairment from Ghana domestic & Eurobonds accounts for N103.1bn of charges, Nigerian sovereign downgrade accounts for N4.3bn
- Banking Group Entity includes intercompany balances



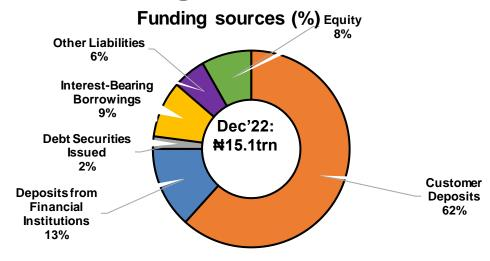
Access Banking Group – Capital & Liquidity Management



.....underpinned by a commitment to balance sheet strength



- Capital Adequacy Ratio (CAR) is above regulatory limit of 15% at 20.2%*, down 4.3% YoY(Dec'21: 24.5%).
- Risk Weighted Assets (RWAs) grew by #1.4trn (+28% y/y), primarily driven by strong, cautious and quality growth in the group's asset-book (42% y/y growth in credit risk)
- Customer deposits continue to dominate the Bank's funding mix at 62%, as we deepen wallet share of corporates, commercial and retail customers.
- Liquidity ratio remained well in excess of regulatory minimum at 39.5% (Dec'21: 50.7%)
- Drop in liquidity ratio was largely due to a significant increase in restricted deposits
 y/y with the Central Bank of Nigeria
- Access Banking Group is well capitalized with regulatory capital above the minimum requirement of 15%



Capital Adequacy Computation - Basel II

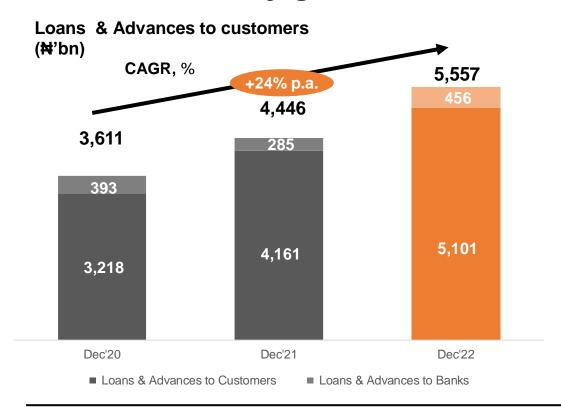
Underlying in ¥ 'mn	Dec'21	Dec'22	% Δ
Tier I Capital	927,507	997,881	8%
Tier II Capital	271,811	332,594	22%
Total Regulatory Capital	1,199,317	1,330,475	11%
Credit Risk	3,717,070	4,981,413	34%
Operational Risk	934,678	1,097,448	17%
Market Risk	239,867	212,768	-11%
Risk-Weighted Assets	4,891,615	6,291,629	40%
Capital Adequacy			
Tier I	19.00%	15.20%	3.80%
Tier II	5.50%	5.00%	0.50%
Total	24.50%	20.20%	4.30%



Access Banking Group – Asset Quality

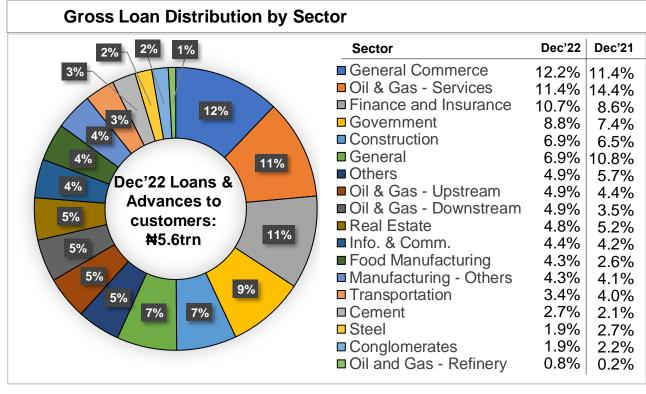


.....healthy growth in loan book post pandemic lockdowns

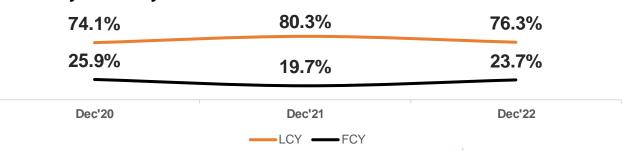




- The FCY as a share of the loan book increased to 23.7% (Dec'21 19.7%).
- Loan-to-Funding ratio closed at 58.7% as at Dec'22 (Dec'21: 50.8%), reflective of a healthy and cautious growth in the loan book.

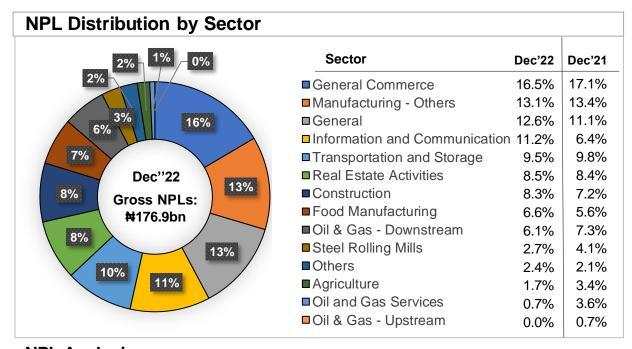


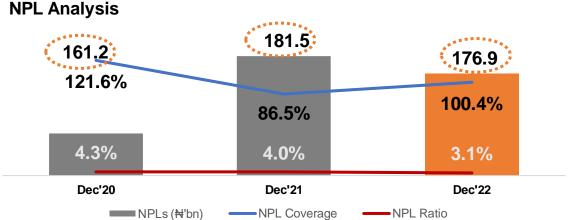
Loans by Currency

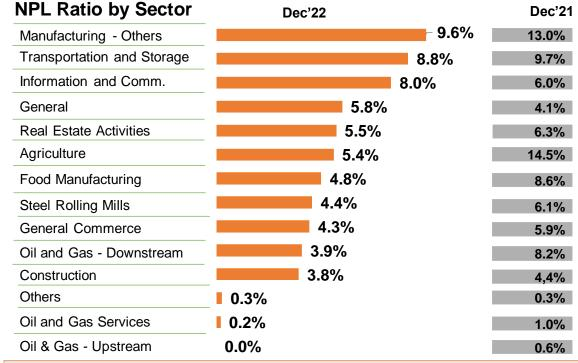




Continued improvement in our Assets Quality







- Asset quality continues to improve, with NPL ratio down to 3.1% (Dec'21: 4.0%).
- This is hinged on proactive post disbursement monitoring and robust risk management practices.
- 89% of gross loans in stage 1 classification underpinned by strong asset performance and minimal credit risk in the loan portfolio.



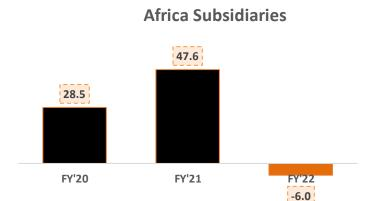
⁽¹⁾ The following sectors are included in "Others": Education, Finance & Insurance, Government, Basic Metal Products, Cement, Conglomerates, Flourmills & Bakeries, Oil & Gas Refinery, and Power & Energy

Access Banking Group – Subsidiaries performance



African & International Subsidiaries' Performance





PBT

22.6

International Subsidiaries

FY'22

Profit Before Tax	FY2022	FY2021	% Change
West Africa	(20.2)	33.1	(161.0%)
Southern Africa	4.7	2.7	74.1%
East Africa	9.5	7.2	31.9%
Total African Subsidiaries	(6.0)	43.0	(114.0%)
International UK	25.1	22.6	11.1%
Total Subsidiaries	19.1	65.6	(70.9%)

Gross Revenues	FY2022	FY2021 %	ℰ Change
West Africa	93.9	182.1	14.0%
Southern Africa	82.8	70.4	17.5%
East Africa	30.9	26.3	17.7%
Total African Subsidiaries	207.6	182.1	14.0%
International UK	70.0	57.2	22.3%
Total Subsidiaries	277.5	239.3	16.0%

CIR (%)	FY2022	FY2021	% Change
West Africa	35.4%	29.8%	(5.6%)
Southern Africa	92.3%	88.2%	(4.1%)
East Africa	61.9%	58.1%	(3.8%)
Total African Subsidiaries	59.6%	54.0%	(5.6%)
International UK	27.9%	25.0%	(2.9%)

7.3

FY'20

Key takeaways

African Subsidiaries

- Revenue: **\text{\text{\text{\text{\text{206.6bn}}}} up 13\text{21}}}}}}} \end{ensights}}} \end{ensights}} \]**
- Impairments: ₩63.2bn up 329% y/y (FY'21: ₩14.7bn)
- Deposits from customers: ¥1.1trn up 10% y/y (FY'21: ¥1.0trn)
 - Ghana 28%, Botswana 23%, Zambia 10% contribution.
- Loans and Advances: #498.3bn up 9% (FY'21:455.3bn)
- Ghana Sovereign debt restructuring impacted subsidiary stand alone PBT by c.132% y/y (FY' 21: N34.2bn
- New Subsidiaries
 - Cameroon (operational May 2022)
 - South Africa (operational March 2021)
 - Botswana(operational Oct 2021)
 - Cameroon and Mozambique have broken even and contributed c.N2.5bn PBT to African subsidiaries' revenue in FY' 22

International Subsidiaries

- Revenue: **\70.0bn** up 22%y/y (FY'21: \757.2bn)
- Impairments: ₩15.9bn up 8% y/y (FY'21: ₩14.7bn)
- Deposits from customers: ₦577bn up 10% y/y (FY'21: ₦396.9bn)
- Loans and Advances: *1.1trn up 36% (FY'21:810.1bn)
- France subsidiary approval received H2 2023 kick off expected .

FY'21

^{*}Banking Group Entity includes intercompany balances of N10.1bn

Update on Ghana Sovereign debt situation

Key updates

- The Domestic Debt exchange closed on 10th of February. Final
 results from the Ghana's Ministry of Finance shows participation in
 the exchange was approximately 85% of eligible holders.
- Estimate that the Eurobond debt will have to be reduced in nominal terms by between 25% and 30%, with the potential for an additional reduction in the level of the interest coupons, on which the Government has not been clear
- Unlike the DDE, which has now closed, restructuring of the foreign bonds is at a much earlier stage and negotiations have barely begun

Government of Ghana's action timeline



Next Steps

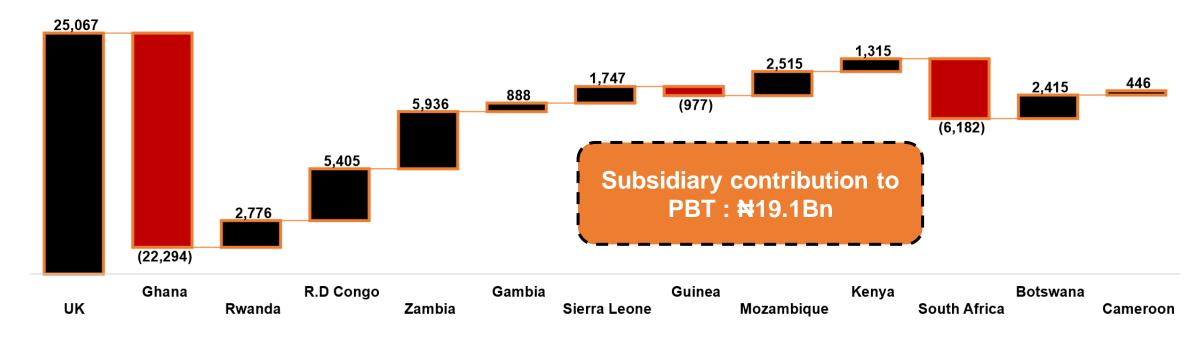
- The restructuring will look to adhere to the common framework, with NPV as the basis and not the asset base of the country, given Ghana is a low-income country.
- Lazard, working on behalf of the Ghanaian Government is concluding an economic model which will serve as the primary basis for the restructuring
- African Group set up by Renaissance Capital alongside other Africa based Eurobond holders, will begin engaging Lazard & the Government of Ghana in the coming weeks. Targeted completion date for restructuring is within 6 months

Key takeaways

- Impact of Ghana Eurobonds on Access Banking Group
 - Access Bank Group Exposure to Ghanaian's Eurobond is c.2.3% of Access Banking Group's total assets.
- Specific Actions Being Taken by Access Bank Ghana
 - Participation in the Domestic Debt Exchange
 Programme
 - Ongoing Deposit Mobilization
 - Diversification of Revenue Lines
 - Cost Optimization
 - Contingency Funding
 - Review of government related borrowing
- Group Level
 - Independent Market Review
 - Market Analyst Engagement
 - Internal actions taken to create appropriate reserves to support potential fallout

Subsidiaries' performance dampened by Ghana Sovereign Debt Restructure

PBT (₩,bn)



- Subsidiaries' contribution to the Banking Group's performance stood at 11% (FY'21: 38%), with a PBT of ₩19.1bn
- Access Bank UK and Ghana accounted for 59% of Africa subsidiaries' operating income of N198bn, up 11% y/y
- Access Bank Ghana recorded a PBT loss position of N22.3bn largely due to a c.30% write down in the value of investment securities in the African subsidiary. We have commenced series of actions to mitigate and minimize future impairments

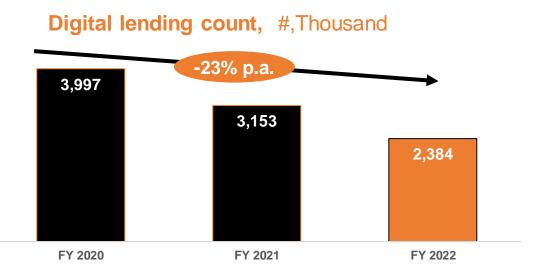
access Corporation

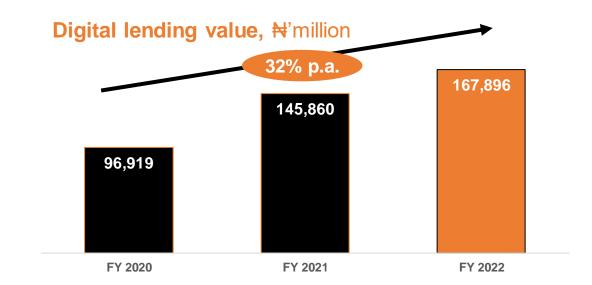
• Total deposits from subsidiaries amounted to ₩2.67trn contributing c. 23% (FY21: 20%) of total Banking Group deposits

Access Banking Group: Digital Lending



Increased scale and velocity of our digital lending – unlocking strategic value





Products



Small Ticket Personal Loans



Pay day Loans



Device Financing

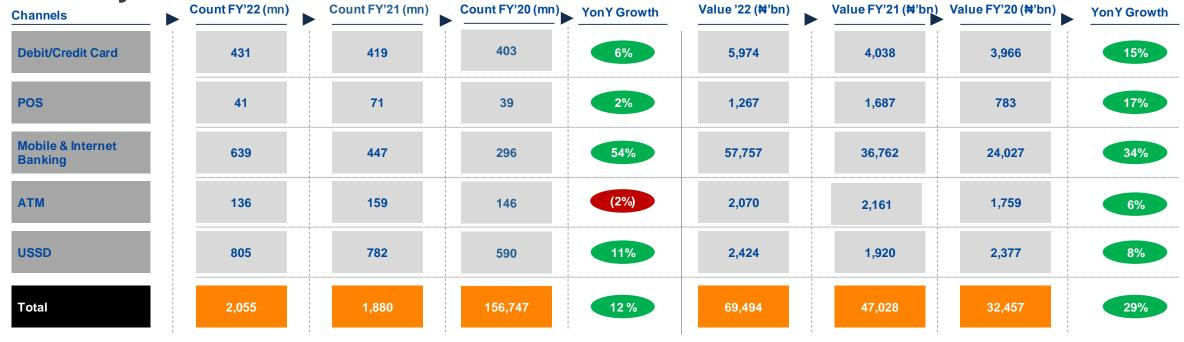


Salary Advance

- ~₩167.9bn disbursement, a 15% y/y growth from ₩145.9bn in FY'21
- ~2,384,223 digital loans in the year, a 24% y/y decrease from 3,153,466 in FY'21. This is on the back of more stringent eligibility criteria
- ~₩23.6bn digital lending revenue generated, 85% y/y growth from ₩12.7bn in FY'21.

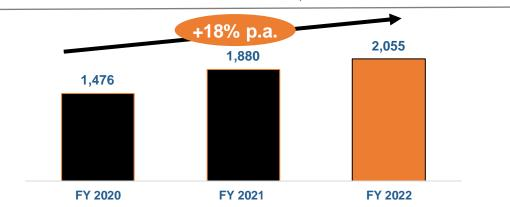


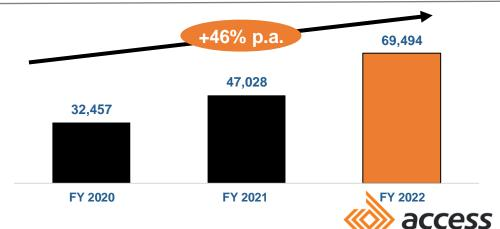
Drove transaction income through enhanced digital channels transaction velocity





Total channels transaction value, ★'billion





Corporation

Forward looking Guidance



Access Corporation: Financial Targets



Key Takeaways

NIM is expected to be at least 6% in 2027, this growth in NIM will be driven by increased lending within the core Bank and by the growth in LendCo's business which will typically have higher margins on average.

Healthy ROAE returns expected over the next 5 year as we continue to maximise returns for shareholders.

2023 target includes the impact of the recently added capital to Access Bank via AT1.

ROE along with ROA are expected to grow, as a result of improvements in CIR and an increase in footprint across higher efficiency locations

Source: Access Corporation Financial Model

Conclusion



Access Bank over the last twenty years has built a strong financial institution through a disciplined approach to executing its strategy which has produced market beating results consistently and has been value accretive



The institution has transitioned to a Holdco with 5 verticals to capture the opportunities the African market provides as the landscape evolves over the next few years



Access has positioned itself to be at the centre of financial flows on the continent – trade, expanding and deepening financial services and serving corporates with excellence – creating a self sustaining ecosystem



Access Corporation's ambitions will be supported by 7 key enablers. These enablers will ensure Access executes seamlessly, becoming a Top 5 financial services institution in the Continent by the end of the strategic cycle in terms of revenues, asset base and on a balanced scorecard basis



Capital accumulation and protection over time despite investments in infrastructure and growth – expected to continue into the future



Access will create a high-performance organization with a **strong bench of talent** who are the best African leaders with capabilities to deliver the corporation's future aspirations

Access Corporation

Investor Relations

Contact Information

Webpage: https://theaccesscorporation.com/investor-relations/

E-Mail: <u>Investor.Relations@theaccesscorporation.com</u>

